

DATASHEET

Flushing Ring





SMTech Engineering SolutionGat No. 77, Plot No. 05, Opposite Sharp Engg.
Jyotibanagar, Talawade, Pune – 411062

Web.: www.smtech.co.in | E-mail: info@smtech.co.in



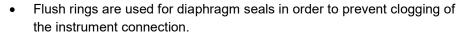
Flushing Ring



Product overview

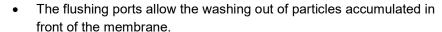
Flushing rings are used with flanged chemical seal systems for flushing or venting the space immediately in front of the diaphragm. They are simply mounted between the flanged process connection and the diaphragm seal. The two flushing ports allow washing out of particles accumulated in front of the membrane and the pressure space can be vented or drained according to requirement.

Applications



• The flush ring is mounted between the process flange and the diaphragm seal.

Standard Features



- The pressure chamber can be vented or drained or filled with a cleaning liquid and subsequently flushed, depending on the requirement.
- Various nominal widths and forms allow adaption to the respective process flange. See Optional Features.
- Standard flushing connection: 1/2 NPT female
- Sealing face:
 - Acc. to EN 1092-1 Form B1
 - Acc. to ASME B 16.5 RF
- Materials: 316/316L, dual certified

Optional Features



- Flushing connection with different female threads: G 1/2, G 1/4, 1/4 NPT
- Pipe plugs and various valves
- Other sealing faces, e.g. groove, tongue, RTJ
- Exotic Alloys, e.g. Duplex, Alloy C-276, Alloy 625
- Flush rings for sour gas service are available in accordance with NACE MR0175/ MR0103 and ISO 15156 by default.
- Special cleaning
- Inspection certificate 3.1 acc. to EN 10 204
- Flush Ring Type G and Dual Flange Style Type D
 - Concentric or excentric (Type G only)
 - 1 or 2 vent / flushing connections
 - PFA lining optional (Type G only)
 - Adapting of nominal pipe size (NPS)
 - Allows disassembly of diaphragm seal without removing the flush ring



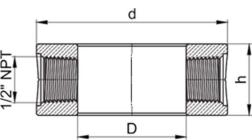
Flushing Ring

Description	Standard	Option		
Flushing Connection	2 x 1/2" NPT female	1/4" NPT, 1/2" BSP, 1/4" BSP female Others on request		
Material	Stainless Steel 316 / 316L	Hastelloy C276, Inconel 600, Monel 400, Nickel, Titanium, SS-321, SS-304/304L Others on request		
Plug screws	2 x 1/2" NPT male	1/4" NPT, 1/2" BSP, 1/4" BSP male Others on request		
Sealing face	ASME B16.5 Raised Face(RF)	ASME B16.5 Ring Type Joint(RTJ) EN 1092-1 Form B1 Others on request		
Valve Mounting	Without	Needle valve, Ball valve, Multi-point valve Others on request		

Note:

Other process connections and materials on request

Sealing gasket are not part of standard supply and should be made of a material appropriate for process medium.



Connections as per EN 1092-1, Form B1						
		Dimensions (mm)				
DN	PN	d	D	h		
25	16400	68	27	33 (25 for 1/4" NPT)		
40	16400	88	50	33 (25 for 1/4" NPT)		
50	16400	102	62	33 (25 for 1/4" NPT)		
80	16400	138	92	33 (25 for 1/4" NPT)		
100	16400	162	92	33 (25 for 1/4" NPT)		
125	16400	188	126	33 (25 for 1/4" NPT)		

Connections as per ANSI B 16.5, RF (Raised Face)						
		Dimensions (mm)				
Size	Class	d	D	h		
1"	1502500	51	27	33 (25 for 1/4" NPT)		
1.1/2"	1502500	73	41	33 (25 for 1/4" NPT)		
2"	1502500	92	62	33 (25 for 1/4" NPT)		
3"	1502500	127	92	33 (25 for 1/4" NPT)		
4"	1502500	157	92	33 (25 for 1/4" NPT)		
5"	1502500	185.5	126	33 (25 for 1/4" NPT)		

Documentation

Following documents shall be provided as a standard part of supply,

- 1) Dimensional test report.
- 2) Material certificate 3.1 acc. to EN-10204 for all wetted parts

For inquiries contact us at:

SMTech Engineering Solution

Gat No. 77, Plot No. 05, Opposite Sharp Engg. Jyotibanagar, Talawade, Pune – 411062

Web.: www.smtech.co.in | E-mail: info@smtech.co.in



www.smtech.co.in Page 3 of 3